Holi

Design Simone Viola

Materials Polypropylene, metal, fabric

A design object stands out for aesthetic, shape, and colour, as well as for manageability and functionality.


Yet, only a chair has the power to literally disappear from our sight as we are using it, and if we forget about it while sitting, then it means it is very comfortable; it welcomes the weight of our body and allows us to rest, to work or to sit at a table for a long time.

Indeed, it fully fulfills our expectations about sitting. At home, in a café, at the office, wherever we utilize it. The act of sitting is even more frequent than eating or drinking. We sit tens of times a day without even noticing this automatic yet fundamental action. In fact, only an uncomfortable seat can be felt and noticed as soon as we

sit down on it. Holi is a chair that will embrace your body at the right height, allowing you to comfortably relax your back while maintaining slim, non-encumbering proportions. The collection offers a wide range of sitting solutions, with or without armrests, and two different heights for the stools, which are all stackable. Holi was designed with either a closed or a perforated seat, creating an ideal stylistic continuum between indoor and outdoor furniture in order to satisfy any living-space requirement.

The metallic structure is painted in the exact same shade as the polypropylene shell, giving the impression of a monoblock element.





Technical data Holi

Holi

Closed shell, sledge side base TO-1611/TO-1603 Indoor use only Stackable x 6

Open shell, sledge armrest base TO-1612/TO-1604

Indoor use only Stackable x 6

Weight (kgs)





Dimensions (cm) D49.5 W55.5 H80 SH47.5

Weight (kgs)

6.2

Material

Seat in polypropylene. Base in metal.



Dimensions (cm) D49.5 W59 H80 SH47.5

6.7

Material

Seat in polypropylene. Base in metal.

Open shell, sledge side base TO-1612/TO-1603 Indoor use only Stackable x 6

Easy Up seat cover TO-1622





Dimensions (cm) D49.5 W55.5 H80 Weight (kgs) 5.9

Dimensions (cm) D70 W45

Weight (kgs) 0.4

SH47.5 Material

Seat in polypropylene. Base in metal.

Material

Upholstery foam and fabric.

Closed shell, sledge armrest base TO-1611/TO-1604

Indoor use only Stackable x 6

Sledge base connector TO-1620





Dimensions (cm) D49.5 W59 H80 SH47.5

Weight (kgs) 7.0

D6.5 W15.5 H1.9

 \Box

Dimensions (cm)

Weight (kgs) 0.1

Material

Seat in polypropylene. Base in metal.

Material Polypropylene. Technical data Holi

Closed shell, side base TO-1611/TO-1601 Indoor and outdoor use Stackable x 6 Closed shell, armrest base TO-1611/TO-1602 Indoor and outdoor use Stackable x 6



Dimensions (cm) D51 W48.5 H79.5 SH46.5

Weight (kgs) 4.6 Dimensions (cm) D51 W55 H78.5 SH47 Weight (kgs)

5.2


Material

Seat in polypropylene. Base in metal.

Material

Seat in polypropylene. Base in metal.

Open shell, side base TO-1612/TO-1601 Indoor and outdoor use Stackable x 6 Open shell, armrest base TO-1612/TO-1602 Indoor and outdoor use Stackable x 6



Dimensions (cm) D51 W48.5 H79.5 Weight (kgs) 4.4

SH46.5 Material

Seat in polypropylene. Base in metal.

Dimensions (cm) D51 W55 H78.5

Weight (kgs)

5.0

SH47 Material

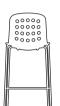
Seat in polypropylene. Base in metal.

Technical data Holi

Holi

Open shell, low stool base TO-1612/TO-1606 Indoor and outdoor use Stackable x 6

Open shell, high stool base TO-1612/TO-1607 Indoor and outdoor use Stackable x 6









Dimensions (cm) D51 W54 H100 SH67

Weight (kgs) 5.8

Dimensions (cm) D52.5 W54 H108.5 Weight (kgs) 6.0

Material Seat in polypropylene. Base in metal. SH77 Material

Seat in polypropylene. Base in metal.

Closed shell. low stool base TO-1611/TO-1606 Indoor and outdoor use Stackable x 6

Closed shell, high stool base TO-1611/TO-1607 Indoor and outdoor use Stackable x 6









Dimensions (cm) D51 W54 H100 **SH67**

Weight (kgs) 6.0

Dimensions (cm) D52.5 W54 H108.5

Weight (kgs) 6.2

Material

Seat in polypropylene. Base in metal.

SH77 Material

Seat in polypropylene. Base in metal.

Technical data Holi

Holi colours & finishes

Shell and base	White	Black	Red terracotta	Olive gray
		2.00.		J 9. uy
Easy Up seat cover Gabriel fabric				
MEDLEY by Gabriel	Black	Light gray	Red terracotta	Olive gray
Connector	Black			